BERMAD Irrigation

Pressure Reducing Valve

IR-120

The BERMAD Pressure Reducing Valve is a hydraulically operated, diaphragm actuated control valve that reduces higher upstream pressure to lower constant downstream pressure regardless of fluctuating demand or varying upstream pressure.

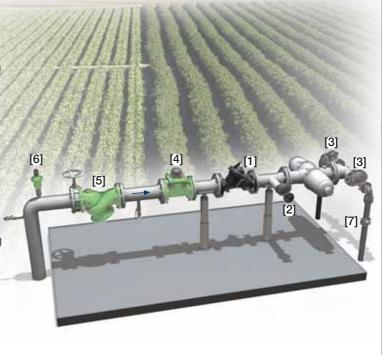
100 Series h**Y**flow

Pressure Reducing



Features and Benefits

- Hydraulic Pressure Control
 - Line pressure driven
 - Protects downstream systems
- Engineered Plastic Valve with Industrial Grade Design
 - Adaptable on-site to a wide range of end connection sizes and types
 - Articulated flange connections eliminate mechanical and hydraulic stresses
- Highly durable, chemical and cavitation resistant
- hYflow 'Y' Valve Body with "Look Through" Design
 - Ultra-high flow capacity Low pressure loss
- Unitized Flexible Super Travel (FST) Diaphragm and a Guided Plug
 - Accurate and stable regulation with smooth closing
 - Requires low actuation pressure
 - Prevents diaphragm erosion and distortion
- User-Friendly Design
 - Easy pressure setting
 - Simple in-line inspection and service



Typical Applications

- Pressure Reducing Stations
- Low Supplied Pressure Irrigation Systems
- Energy Saving Irrigation Systems

- [1] BERMAD Model IR-120 establishes reduced pressure zone, protecting filter and system.
- [2] BERMAD Relief Valve Model IR-13Q
- [3] Bermad On/Off Valve Model IR-105-Z
- [4] BERMAD Water Meter Model WPH
- [5] BERMAD Strainer Model 70F
- [6] BERMAD Air Valve Model ARC-A-I-I
- [7] BERMAD Vacuum Breaker Model 1/2" ARV



BERMAD Irrigation

IR-120

For full technical details, refer to Engineering Section.

Technical Specifications

Dimensions and Weights

Pattern		Angle	Y (Oblique)				Y "Boxer"
Size	DN	80-T ⁽¹⁾	80-T ⁽¹⁾	80-FC ⁽²⁾	80L-FC ⁽²⁾	100-FC ⁽²⁾	150-FF ⁽³⁾
	Inch	3-T ⁽¹⁾	3-T ⁽¹⁾	3-FC ⁽²⁾	3L-FC ⁽²⁾	4-FC ⁽²⁾	6-FF ⁽³⁾
L (L1)	mm	187 (130)	298	308	310	350	480
	inch	7.4 (5.1)	11.7	12.1	12.2	13.8	18.9
H (Hf)	mm	235 (245)	180 (195)	240 (255)	280	294	285
	inch	9.3 (9.6)	7.1 (7.7)	9.4 (10)	11	11.6	11.2
С	mm	53	53	600	600	600	600
	inch	2.1	2.1	4	4	23.6	23.6
h	mm	117	50	100	100	112	145
	inch	4.6	2	3.9	3.9	4.4	5.7
Weight	Kg	1.6	1.6	4.4	5.9	7.6	12.5
	ib.	3.5	3.5	9.7	13	16.7	27.6
(1) "T" = Threaded end connections (2) "FC" = Flanged, Corona (Metal) end connections							

 (2) "FC" = Flanged, Corona (Metal) end connections
(3) "FF" = Flanged, Universal Plastic end connections C

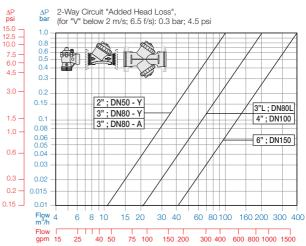
Technical Data

Sizes: 3, 3L, 4 & 6"; DN80, 80L, 100 & 150 Patterns: Oblique: 3, 3L, 4 & 6"; DN80, 80L, 100 & 150 Angle: 3"; DN80 End Connections: Threaded: 3 & 3"L; DN80 & 80L Flanged: 3, 3L, 4 & 6"; DN80, 80L, 100 & 150 Pressure Rating: 10 bar; 145 psi Operating Pressure Range: 0.35-10 bar; 5-145 psi Setting Range: 1-7 bar; 15-100 psi Setting ranges vary according to specific pilot spring. Please consult factory. Materials: Body, Cover and Plug: Glass-Filled Nylon Diaphragm: NR, Nylon fabric reinforced Seals: NR Spring: Stainless Steel Control Accessories: Plastic Tubing and Fittings: Plastic

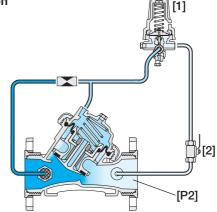
100 Series hyflow

Pressure Reducing

Flow Chart



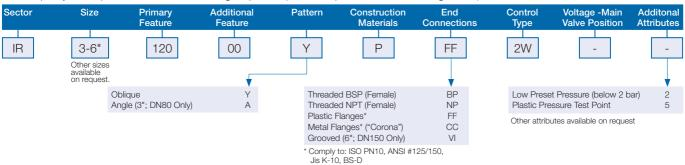
Operation



The Pressure Reducing Pilot [1] commands the Valve to throttle closed should Downstream Pressure [P2] rise above setting, and modulate to open when it drops below setting. The downstream Cock Valve [2] enables manual closing.

How to Order

Please specify the requested valve in the following sequence: (for more options, refer to Ordering Guide.)





info@bermad.com • www.bermad.com

The information herein is subject to change without notice. BERMAD shall not be held liable for any errors. All rights reserved. © Copyright by BERMAD. PC1AE20-K 05