BERMAD Fire Protection



Electro-Pneumatic Pressure Control, **On-Off Deluge Valve** Model: FP 400E-6DC



(b) LISTED

Typical Applications

	Fluctuating or over pressure
	Offshore platforms
	Marine environments
A CONTRACTOR	Seawater/corrosive water su
2333333333	Foam fire systems
	Increased reliable response b

esponse by dry solenoid

water supplies



Redundant safety detection systems

Features and Benefits

- Pressure control function Constant preset downstream pressure
- Remote reset Shut-off on remote command
- One-piece molded elastomeric moving part No maintenance required
- Dry solenoid Suitable for corrosive water or foam
- Simple design Cost effective
- Obstacle-free full bore Uncompromising reliability
- Factory pre-assembled trim Out-of-box quality
- In-line serviceable Minimal down time

Optional Features

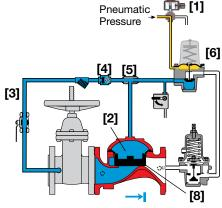
- Alarm pressure-switch (code: P or P7)
- Explosion-proof for hazardous locations (code: 7/8/9)
- Fail-safe open (energized to close main valve)
- Seawater service (add FS as prefix to model)
- Valve Position Single/Double Limit Switches



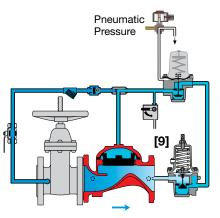
Operation

BERMAD's Model FP 400E-6DC is suitable for systems that include redundant safety (electric and pneumatic) fire detection and piping systems with a wide variety of open nozzles. Since it is pneumatically controlled, the Model FP 400E-6DC is recommended where it is advantageous to keep the solenoid **[1]** dry, such as seawater installations. Combining a pressure reducing feature, it is also suitable for systems with high pressure supply source and/or relatively low flow. In the SET position, the line-pressure supplied to the main valve's control chamber **[2]** via the priming line **[3]**, through a Check Valve **[4]**, and an Accelerator **[5]** with priming restriction, is trapped by the Check Valve, by a closed Pneumatic Pressure Operated Relief Valve (PORV) **[6]**, and by a closed Manual Emergency Release **[7]**. The trapped pressure holds the main valve's diaphragm and plug against the valve seat **[8]**, sealing it drip-tight and keeping the system piping dry. The PORV is held closed by the pneumatic pressure maintained in the dry pilot line, supplied through the Solenoid **[1]**.

Under FIRE condition, a dry pilot line pneumatic pressure drop, or an electric signal that triggers the Solenoid, opens the PORV. Pressure is then released from the main valve's control chamber to the downstream, through the open HRV and the Pressure Reducing (PR) Pilot valve **[9]**, This allows the main valve to open, and water to flow into the system piping and to the alarm device. Should system pressure rise above PR pilot setting, the PR pilot throttles, thereby enabling pressure to accumulate in the valve control chamber. This causes the FP 400E-6DC to throttle closed, decreasing system pressure to PR pilot setting. The Manual Emergency Release **[7]**, overrides the PR pilot, causing the valve to open fully.



Valve Closed (set position)



Valve Open (operating condition)

Engineer Specifications

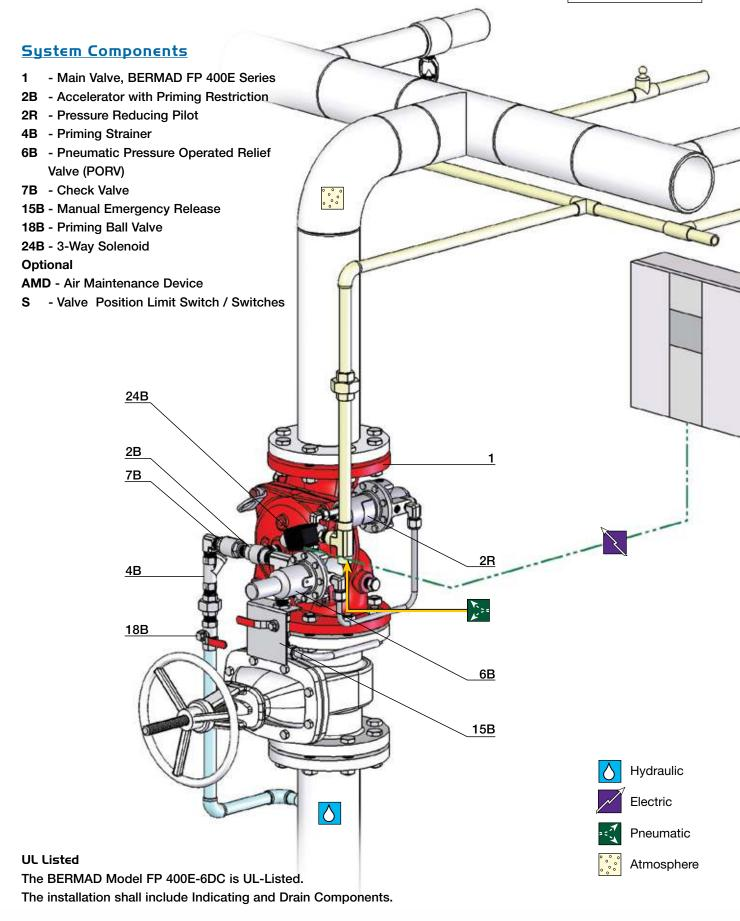
- The On-Off deluge valve shall be a UL-Listed, electro-pneumatically remote controlled elastomeric type globe valve with a **rolling-diaphragm**.
- The valve shall have an **unobstructed flow path**, with no stem guide or **supporting ribs**.
- Valve actuation shall be accomplished by a fully peripherally supported, one-piece balanced rolling-diaphragm, vulcanized with a rugged radial seal disk. The diaphragm assembly shall be the only moving part.
- The valve shall have a removable cover for quick in-line service enabling all necessary inspection and servicing.
- The control trim materials shall consist of St.St. 316 tubing and fittings, and plated brass accessories, including Accelerator, PORV pneumatic pilot valve, 3-way Solenoid, 2-Way Pressure Reducing Pilot, Y strainer and Manual Emergency Release.
- The control trim shall be supplied as an assembly, pre-assembled and hydraulically tested at an ISO 9000 and 9001 certified factory.
- The Pressure Control and Electro-Pneumatically Remote Controlled, On-Off Deluge Valve shall open and close in response to activation of the solenoid and to dry line pneumatic pressure, reducing higher upstream pressure to pre-set lower downstream pressure.



BERMAD Fire Protection

Model: FP 400E-6DC

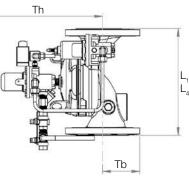


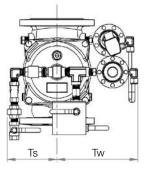


BERMAD Fire Protection

Model: FP 400E-6DC

<u>Technical Data</u>





Size		1½", 2"		21⁄2"		3"		4"		6"		8"		10"		12"	
		mm	inch	mm	inch	mm	inch	mm	inch	mm	inch	mm	inch	mm	inch	mm	inch
Dimensions	L ₁ ⁽¹⁾	205	8 ¹ / ₁₆	205	8 ¹ / ₁₆	257	10 ¹ /8	320	125/8	415	16 ⁵ /16	500	1911/16	605	23 ¹³ /16	725	28%16
	L ₄ ⁽²⁾	205	8 ¹ / ₁₆	N/A	N/A	250	9 ¹³ / ₁₆	320	125/8	415	16 ⁵ /16	500	1911/16	N/A	N/A	N/A	N/A
	Tw	228	9	220	8 11/16	243	9 ⁹ / ₁₆	253	10	312	12 ⁵ /16	326	1213/16	346	135/8	391	15 ³ /8
	Ts	228	9	220	811/16	243	9 ⁹ / ₁₆	253	10	318	12 ¹ /2	326	12 ¹³ /16	326	12 ¹³ /16	391	15 ³ /8
	Th	226	8 ⁷ /8	242	91⁄2	262	105/16	261	105/16	356	14	407	16	407	16	546	211/2
	Tb	278	101/16	289	11 ³ /8	300	1 1 ¹³ / ₁₆	337	13¼	378	14 ⁷ /8	405	15 ¹⁵ /16	413	16 ¹ /4	473	185/8

Notes:

- 1. L₁ is for flanged ANSI #150 and ISO PN16.
- 2. $L_{4}^{'}$ is for grooved end connections (Ductile Iron Only).
- Provide adequate space around valve for maintenance.
 Data is for envelope dimensions, specific component
- positioning may vary.

Connection Standard

- Flanged: ANSI B16.42 (Ductile Iron), B16.5 (Steel & Stainless Steel),
- B16.24 (Bronze) or ISO PN16 • Grooved: ANSI/AWWA C606 for 2, 3, 4, 6 & 8"
- Water Temperature
- 0.5 50°C (33 122°F)

Available Sizes

- 1½, 2, 2½, 3, 4, 6, 8, 10 & 12"
- UL-Listed for sizes 1½, 2, 2½, 3, 4, 6, 8 & 10"
- Pressure Rating
- Max. inlet: 250 psi (17 bar)
- Set: 30-165 psi (4.5-11.5 bar)

Manufacturers Standard Materials

- Main valve body and cover
- Ductile Iron ASTM A-536
- Main valve internals
- Stainless Steel 304 & Cast Iron Control Trim System
- Brass control components/accessories
- Forged Brass pressure reducing pilot with St. St. 304 internals & NBR
- w elastomers
- Stainless Steel 316 tubing & fittings
- Elastomers
- Nylon fabric reinforced polyisoprene NR Coating
- Electrostatic Powder Coating Polyester, Red (RAL 3002)

Optional Materials

Main valve body

- Carbon Steel ASTM A-216 WCB
- Stainless Steel 316
- Ni-Al-Bronze ASTM B-148
 Control Trim
- Control Irim
- Stainless Steel 316
- Monel® and Ni-Al-Bronze
 Hastalloy C-276
- Elastomers
- NBR
 - EPDM
 - Coating
 - High Build Epoxy Fusion-Bonded with UV Protection, Anti-Corrosion
 PORV set - opens on pressure drop
- Factory set: 20 psi (1.5 bar)

PORV setting

- Valve opens on pilot line pressure drop
- Factory set: 20 psi (1.5 bar)

Solenoid Pilot Valves Standard

- 3-Way direct actuated type
- · Brass body
- Main valve closed when de-energized
- Enclosure: General purpose watertight,
- NEMA 4 and 4X / IP65, Class F
- Power: 24VDC, 8 watts
- UL Listed
- Options (see also ordering guide)
- Hazardous locations:
- Class I Division 1, Gr. A, B, C, D, T4 (code 7)
- Class I Division 2, Gr. A, B, C, D, T4
- ATEX, EEx d IIC T5 (code 9)
- Voltage: see ordering guide (voltage option table)
- Stainless steel 316 body material (code K)



bermadfire@bermad.com • www.bermad.com

The information herein is subject to change without notice. BERMAD shall not be held liable for any errors. All rights reserved. © Copyright by BERMAD. PE4PE-6DC 11

400 Series

