BERMAD Irrigation



100 Series hYflow

Flow Control

Flow Control and Pressure Reducing Valve

with Hydraulic Control

IR-172-50-bD

The BERMAD Model IR-172-50-bD is a hydraulically operated, diaphragm actuated control valve that performs three independent functions. It limits system demand to a preset maximum flow rate; it reduces downstream pressure to maintain a constant preset maximum, and it either opens or shuts in response to a pressure command.



Features and Benefits

- Line Pressure Driven, Hydraulically Controlled On/Off
 - Limits fill-up rate and consumer over-demand
 - Protects downstream system
 - Easy flow and pressure setting
- Engineered Plastic Valve with Industrial Grade Design
 - Adaptable on-site to a wide range of end connection sizes and types
 - Articulated flange connections eliminate mechanical and hydraulic stresses
 - Highly durable, chemical and cavitation resistant
- hYflow 'Y' Valve Body with "Look Through" Design
 - Ultra-high flow capacity Low pressure loss
- Unitized Flexible Super Travel (FST) Diaphragm and Guided Plug
 - Accurate and stable regulation with smooth closing
 - Requires low actuation pressure
 - Prevents diaphragm erosion and distortion
- Internal "Differential Pressure Duct" Flow Sensor
 - No moving parts
 - Saves space and simplifies installation

Typical Applications

- Computerized Irrigation Systems
- Line Fill-Up Control
- Multiple Independent Consumer Systems
- Pressure Reducing Stations
- Distribution Centers
- Filter Stations



- [1] BERMAD Model IR-172-50-bD opens upon pressure drop command, limits fill-up rate and consumer over-demand, establishes reduced pressure zone, and maintains filter backwash pressure.
- [2] BERMAD Relief Valve Model IR-13Q
- [3] BERMAD Water Meter Model WPH
- [4] BERMAD Air Valve Model ARA-A-P-P



BERMAD Irrigation

IR-I72-50-bD

For full technical details, refer to Engineering Section.

100 Series h**Y**flow

Flow Control

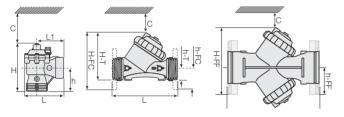
Technical Specifications

Dimensions and Weights

Pattern		Angle	Y (Oblique)				Y "Boxer"
Size	DN	80-T ⁽¹⁾	80-T ⁽¹⁾	80-FC ⁽²⁾	80L-FC ⁽²⁾	100-FC ⁽²⁾	150-FF ⁽³⁾
	Inch	3-T ⁽¹⁾	3-T ⁽¹⁾	3-FC ⁽²⁾	3L-FC ⁽²⁾	4-FC ⁽²⁾	6-FF ⁽³⁾
L (L1)	mm	187 (130)	298	308	310	350	480
	inch	7.4 (5.1)	11.7	12.1	12.2	13.8	18.9
H (Hf)	mm	235 (245)	180 (195)	240 (255)	280	294	285
	inch	9.3 (9.6)	7.1 (7.7)	9.4 (10)	11	11.6	11.2
С	mm	53	53	600	600	600	600
	inch	2.1	2.1	4	4	23.6	23.6
h	mm	117	50	100	100	112	145
	inch	4.6	2	3.9	3.9	4.4	5.7
Weight	Kg	1.6	1.6	4.4	5.9	7.6	12.5
	ib.	3.5	3.5	9.7	13	16.7	27.6

(1) "T" = Threaded end connections

(2) "FC" = Flanged, Corona (Metal) end connections (3) "FF" = Flanged, Universal Plastic end connections



Technical Data

Sizes: 3, 3L, 4 & 6"; DN80, 80L, 100 & 150

Patterns:

Oblique: 3, 3L, 4 & 6"; DN80, 80L, 100 & 150

Angle: 3"; DN80
End Connections:

Threaded: 3 & 3"L; DN80 & 80L

Flanged: 3, 3L, 4 & 6"; DN80, 80L, 100 & 150

Pressure Rating: 10 bar; 145 psi

Operating Pressure Range: 0.35-10 bar; 5-145 psi

Setting Range: 1-7 bar; 15-100 psi

Setting ranges vary according to specific pilot spring. Please consult factory. Flow Setting Range: ±20% from valve predetermined flow The "Differential Pressure Duct" is pre-determined in accordance

with the desired flow.


Materials:

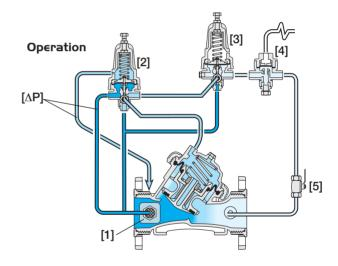
Body, Cover and Plug: Glass-Filled Nylon **Diaphragm:** NR, Nylon Fabric Reinforced

Seals: NR

Spring: Stainless Steel Control Accessories: Plastic Tubing and Fittings: Plastic

Flow Chart





Pressure Differential [ΔP] across the Differential Pressure Duct [1] is in direct proportion to demand. The Flow Pilot [2] continuously senses [ΔP] and commands the Valve to throttle closed should demand rise above pilot setting. The Pressure Reducing Pilot [3] controls the Valve to prevent Downstream Pressure [P2] from rising above pilot setting. The Hydraulic Relay Valve [4] closes upon pressure rise command, shutting the main Valve. The downstream Cock Valve [5] enables manual closing.

How to Order

Please specify the requested valve in the following sequence: (for more options, refer to Ordering Guide.)

