BERMAD Irrigation



PRV Series

Pressure Reducing

Adjustable Direct Acting Pressure Reducer

11/2"- PRV

The BERMAD Adjustable Direct Acting Pressure Reducer is actuated by a pressure responsive diaphragm, which seeks to reach equilibrium between hydraulic and set spring force. The BERMAD Model 1½"-PRV brass body and reinforced plastic actuator assembly endow it with excellent hydraulic performance capabilities and particularly high mechanical strength. Supplied with a special throttling plug and elastomeric seal, it reduces higher upstream pressure to lower constant downstream pressure even under conditions of near zero demand, and seals drip-tight under no-flow conditions.



Features and Benefits

- Metal Body and Advanced Construction Materials
 - Suitable for metal piping installations
 - Rigid construction, high stress resistance
 - Proven pressure, flow and weather resistance
- Adjustable Direct Acting Pressure Reducer
 - Constant downstream pressure
 - Immediate response
 - Settable according to season and stage
- Throttling Plug and Elastomeric Seal
 - Accurate and stable low-flow regulation
 - Drip-tight sealing under no-flow conditions
- Unitized Rolling Diaphragm and Guided Plug
 - Smooth and repeatable operation
 - Prevents diaphragm distortion
- User-Friendly Design
 - Can be installed at any orientation
 - Simple in-line inspection and service

Typical Applications

- Primary PRV for High ∆P Pressure Reducing Systems
- Pressure Zoning in Topographic Areas
- Secondary Protection of Sensitive Lines
- Lateral Final Burst Protection
- Pressure Reduction for Marginal Plots



- [1] BERMAD Model 1½"-PRV establishes a reduced pressure zone for lower elevation plots protecting laterals and distribution line.
- [2] BERMAD Pressure Sustaining & Reducing Valve Model IR-123-X
- [3] BERMAD Solenoid Controlled Valve Model IR-210-N-M
- [4] BERMAD Vacuum Breaker Model 1/2"-ARV



BERMAD Irrigation



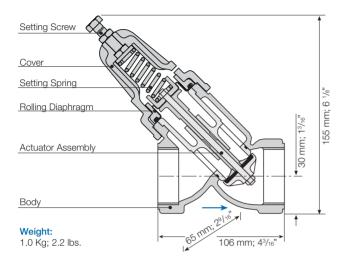
I 1/2"- PRV

For full technical details, refer to Engineering Section.

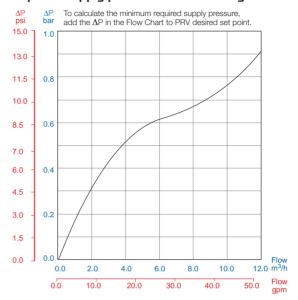
PRV Series

Pressure Reducing

Technical Specifications



Flow Chart required supply pressure above setting



Technical Data

Size: 11/2"; DN40

End Connections: Female Threads BSP; NPT Flow Range: 0.45-18 m3/h; 2-80 gpm

Pressure Ratings: 9 bar; 130 psi

Operating Pressure Range: 0.7-9 bar; 10-130 psi

Temperature: Water up to 50°C; 122°F

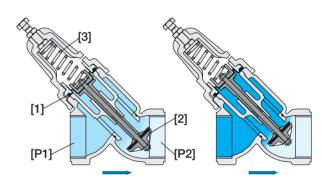
Materials:

Body: Brass

Cover and Actuator Assembly: Glass-Filled Nylon Diaphragm: NBR (Buna-N), Nylon fabric reinforced

Spring: Stainless Steel

Operation



The Upstream Pressure [P1] applies balanced opening and closing hydraulic forces under the Diaphragm [1] and above the Plug [2]. Downstream Pressure [P2] applies hydraulic closing force under the plug, which seeks to reach equilibrium with the Set Spring [3] force. Should [P2] rise above setting, the hydraulic closing forces rise above the mechanical force of the spring, pushing the plug to modulate closed, reducing [P2] back to setting, and eventually shutting drip-tight.

Setting Springs Selection Table

Setting Range bar; psi	Spring Color	Spring Name
0.5-1.2; 7-18	White	В
1.0-2.0; 14-29	Red	С
1.5-3.5; 22-51	Black	D
3.0-5.5; 44-80	Brown	Q

How to Order

For Ordering Please Specify:

Adjustable Direct Acting Pressure Reducer 1½", Female BSP Threads BERMAD Model:

1½"-PRV-R-BP-FF-___*

Adjustable Direct Acting Pressure Reducer 1½", Female NPT Threads BERMAD Model:

11/2"-PRV-R-NP-FF-



^{*} Choose the desired spring and mark B, C, D or Q according to "Setting Springs Selection Table"