BERMAD Construction & Buildings



700ES Series

Level Control

Model WW-750ES-65-BE


Level Control Valve with Bi-Level Electric Float

Hydraulically operated control valve that controls reservoir filling and reservoir level in buildings' water supply systems of heating and cooling facilities.

The reservoir filling is done in response to a Bi-level electric float switch signal opening at a pre-set low level and shutting off at a pre-set high level.

BERMAD 700ES series valves are hydraulically operated globe valves in standard oblique (Y) pattern with hydrodynamic body providing an unobstructed flow path, with seat assembly and double chamber unitized actuator that can be disassembled from the body as a separate integral unit. The 700ES valves have an excellent and highly effective modulation capacity for high differential pressure applications, and are designed to operate with minimal cavitation and noise under difficult operation conditions.





Typical Application

- Cooling towers applications; level control of make-up water and bleed water collection tanks
- Closed-loop heating/cooling systems; open tanks level control
- Heating/cooling systems; level control of treated water feeding tanks
- Electrical emergency override on hydraulic level control systems
- Duty cycle and valve prioritizing management in multi branch systems



BERMAD Construction & Buildings



700ES Series

Level Control

Model WW-750ES-65-BE

Features and Benefits

- Excellent quality construction materials ensure reliable, resilient and long lasting operation
- Durable, sophisticated and lightweight design ensure minimal cavitation damage and noise even under difficult and highly intensive operation conditions
- Hydrodynamic body and high performance actuator provide an unobstructed flow path with minimal pressure loss and outstanding modulation capability under conditions of high differential-pressure operation
- Double chamber actuator, fully operational under very low pressure conditions including optional full opening & closing action under zero line pressure; provides smooth, immediate valve response with no hammer effect.
- Near maintenance-free straightforward balanced design including an actuator that can be easily disassembled from the valve body as a separate integral unit for minimal downtime.
- Electrical operation. Low voltage and low current NO and NC solenoids
- 3-way solenoid control provides powered closing during low pressure conditions
- 4-way solenoid control provides powered closing and powered opening for noise reduction and during low pressure conditions
- Integral manual ON/OFF/AUTO solenoid control

Technical Data

Table		Kv	A, B	с	L	н	w	Weight
DN	inch	ΓV	(mm)	(mm)	(mm)	(mm)	(mm)	(kğ)
50	2"	50	350	180	230	250	250	10.8
80	3"	65	370	180	310	260	260	15
100	4"	150	395	230	350	320	320	26
150	6"	360	430	275	480	390	390	55
200	8"	620	475	385	600	507	507	95

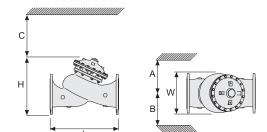
End Connections:

Flanged: ISO 7005-2 (ISO 10, 16 & 25) Pressure Rating: 16, 25 bar (230, 362 psi) Valve Pattern: Y Working Temperature: Water up to 80°C (180°F)

Main Construction Materials:

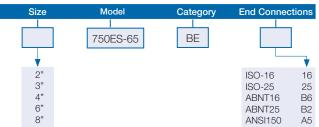
Body, Cover and Actuator: Ductile iron to EN 1563
or ASTM A-536
Internals: Stainless steel, bronze & epoxy coated steel
Control Trim System: Brass control components / accessories
Copper & Brass tubing & fittings
Optional: Stainless Steel 316
Elastomers: Synthetic Rubber
Coating / Colour: Electrostatic Polyester Powder Blue
Optional: Epoxy Fusion-Bonded Blue

For other optional materials consult BERMAD



How to Order

Please specify the requested valve in the following sequence:





For full technical specifications, see Engineering section or consult BERMAD

info@bermad.com • www.bermad.com

The information herein is subject to change without notice. BERMAD shall not be held liable for any errors. All rights reserved. © Copyright by BERMAD. PC7BE12-750ES-65-BE