

# HYDRAULIC CONTROL VALVE

# Normally Closed with Hydraulic Control

# Model IR-105-54-3W-X

The BERMAD Hydraulic Control Valve is a hydraulically operated, diaphragm actuated control valve that opens and shuts in response to a local or remote pressure command.





 BERMAD Model IR-105-54-X opens upon pressure rise command
 Kinetic Air Valve

## **Features and Benefits**

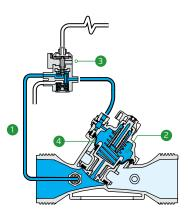
- Hydraulic Control Valve
  - Line Pressure Driven
  - Hydraulicity controlled On/Off
  - Closes upon control failure
  - Amplifies and relays weak remote command
- Engineered Plastic Valve with Industrial Grade Design
  - Adaptable on-site to a wide range of end connection sizes and types
  - Highly durable, chemical & cavitation resistant
- hYflow 'Y' Valve Body with "Look Through" Design
  Ultra-high flow capacity at Low pressure loss
- Unitized Flexible Super Travel Diaphragm with a Guided Plug
  - Accurate and stable regulation with smooth closing
  - Requires low actuation pressure
  - Prevents diaphragm erosion and distortion
  - Simple In-Line Inspection and Service

#### **Typical Applications**

- Computerized Irrigation Systems
- Distribution Centers
- Low Supplied Pressure Irrigation Systems
- Energy Saving Irrigation Systems

# Operation:

Line Pressure () is applied to the Control Chamber (2) through the held open, 3-Way Hydraulic Relay Valve (3W-HRV) (3). This creates superior closing force that moves the Diaphragm Assembly (4) to a closed position. Upon pressure rise command, the 3W-HRV switches, releasing pressure from the control chamber and thereby opening the main Valve. The 3W-HRV also features local manual opening and closing.



# Irrigation



## Technical Data

IR-105-54-3W-X

Pressure Rating: 10 bar; 145 psi Operating Pressure Range: 0.5-10 bar; 7-145 psi

#### Materials:

**Body, Cover and Plug:** Polyamid 6 & 30% GF

#### Diaphragm: NR, Nylon fabric reinforced Seals: NR Spring: Stainless Steel

Cover Bolts: Stainless Steel

#### **Control Accessories:**

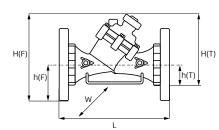
**Tubing and Fittings:** 

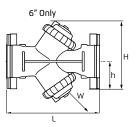
Plastic

Hydraulic Really Springs Selection Table						
Standard	0-10 m					
Optional	10-20 m					

### Technical Specifications Y Pattern Valves Dimensions & Weights

For <u>BERMAD</u> angle, dual & T pattern, Please see our full engineering page.





Sizes Inch ; DN	11⁄2″; 40	2″ ; 50		2"L ; 50	2½" ; 65	3" ; 80			
End	Rc (BSP.T),	Rc (BSP.T),	Rc (BSP.T), G (BSP.F) Rc (BSP.T), G (BSP.F)		G (BSP.F)	Rc (BSP.T),	Universal Flanges		
Connections	NPT	NPT	G (DSP.P)	NPT	U (БЭР.Р)	NPT	Metal	Plastic	
L (mm)	200	230	230	230	230	298	308	308	
H (F) (mm)	—	—	—	—	—	—	244	244	
H (T) (mm)	173	173	173	187	187	199	—	—	
h (F) (mm)	—	—	—	—	—	_	100	100	
h (T) (mm)	40	40	40	43	43	55	_	_	
W (mm)	97	97	97	135	135	135	200	200	
CCDV (lit)	0.12	0.12	0.12	0.15	0.15	0.15	0.15	0.15	
Weight (kg)	1.1	1.2	1.2	1.47	1.47	1.6	4.4	2.5	

Sizes Inch ; DN	3"L ; 80L		4" ; 100		4"L ; 100L			6"R ; 150R	6″ ; 150	6" ; 150	
End Connections	Rc (BSP.T), NPT	Universal Flanges		Universal Flanges		Universal Flanges		Groove	Universal Flanges	Groove	Universal Flanges
		Metal	Plastic	Metal	Plastic	Metal	Plastic		Metal		Plastic
L (mm)	298	308	308	350	350	442	442	400	470	480	504
H (F) (mm)	_	317	317	329	329	340	340	286	377	198	286
H (T) (mm)	278	_	_	_	_	_	_	_	_	_	_
h (F) (mm)	_	100	100	112	112	112	112	57	149	100	143
h (T) (mm)	60	_	_	_	_	_	_	_	_	_	_
W (mm)	168	200	200	224	224	226	226	226	287	475	475
CCDV (lit)	0.62	0.62	0.62	0.62	0.62	1.15	1.15	1.15	1.15	2 x 0.62	2 x 0.62
Weight (kg)	3	4.4	3.5	7.5	4.6	13.5	10	8	16.5	11	12.5

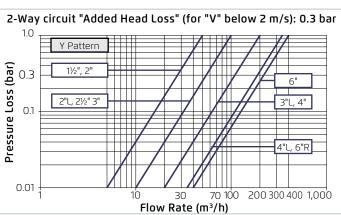
**CCDV** = Control Chamber Displacement Volume • **BSP.T** = Internal Threaded • **BSP.F** = External Threaded • Other End Connections are available on request. For dimensions and weights of adapters or valve with adapters please consult with customer service

#### **Flow Properties**

Sizes Inch DN	1½″ 40		2″ 50	2″L 50L		2½″ 65	
KV	50		50	100		100	
Sizes Inch DN	3″ 80	3"L 80L	4″ 100	4″L 100L	6" R 150L	6″ 150	
KV	100	200	200	340	340	400	

#### **Valve Flow Coefficient**

#### Flow Chart





#### www.bermad.com

The information contained herein may be changed by BERMAD without notice. BERMAD shall not be held liable for any errors. © Copyright 2009-2019 BERMAD CS Ltd. September 2019