BERMAD Irrigation

Pressure Reducing Valve

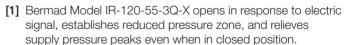
Solenoid Controlled with Relief Override

IR-120-55-30-X

The BERMAD Model IR-120-55-3Q-X is a hydraulically operated, diaphragm actuated control valve that reduces higher upstream pressure to lower and stable preset downstream pressure. It either opens or shuts in response to an electric signal. The Bermad IR-120-55-3Q-X also serves as a Pressure Relief Valve, protecting the system even when in closed position.

Features and Benefits

- Solenoid Controlled PRV with Relief Override Feature Protects downstream systems
- Relieves supply pressure peaks
- 3-Way Pilot Controlled
 - Opens fully upon line pressure drop
- Engineered Plastic Valve with Industrial Grade Design Highly durable, chemical and cavitation resistant No internal bolts and nuts
- hYflow 'Y' Valve Body with "Look Through" Design Ultra-high flow capacity – Low pressure loss
- Unitized Flexible Super Travel (FST) Diaphragm and Guided Plug
 - Accurate and stable regulation with smooth closing
 - Requires low opening and actuation pressure
 - Prevents diaphragm erosion and distortion



[3]

[2] BERMAD Air Valve Model ARA-A-P-P

[3]

[3] BERMAD Vacuum Breaker Model 1/2"-ARV



Standart

100 Series h**Y**flow Pressure Reducing





- Computerized Irrigation Systems
- Systems Subject to Varying Supply Pressure
- Energy Saving Irrigation Systems
- Remote and/or Elevated Plots
- Multiple Control Valves System



BERMAD Irrigation

IR-120-55-3Q-X

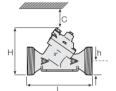
For full technical details, refer to Engineering Section.

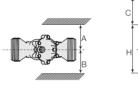
Technical Specifications

Dimensions and Weights

Pattern		Angle	Y (Oblique)					
Size	DN	80-T	50-T	65-T*	80-T	80L-T		
	Inch	3-T	2-T	21/2-T*	3-T	3L-T		
L (L1)	mm	187 (130)	230	230	298	300		
	inch	7.4 (5.1)	9.1	9.1	11.7	11.8		
H (Hf)	mm	235 (245)	170 (185)	170 (185)	180 (195)	240		
	inch	9.3 (9.6)	6.7 (7.3)	6.7 (7.3)	7.1 (7.7)	9.5		
С	mm	53	140	140	140	180		
	inch	2.1	6	6	6	8		
h	mm	117	40	40	50	60		
	inch	4.6	1.6	1.6	2.0	2.4		
A; B	mm	320	135	135	190	190		
	inch	12.6	6	6	8	8		
Weight	Kg	1.6	1.35	1.4	1.6	3.0		
	ib.	3.5	3.0	3.1	3.5	6.6		

* 21/2"; DN65 Male Thread BSP-F, for PVC glue Unions.





Technical Data

Valve Configurations & Size: Oblique: 2, 2½, 3, 3L, 4 & 6"; DN50, 65, 80, 80L, 100 & 150 Angle: 3"; DN80

End Connections:

Threaded: 2, 2½, 3 & 3"L; DN50, 65, 80 & 80L Flanged: 3, 3L, 4, & 6"; DN80, 80L, 100 & 150 Grooved: 6"; DN150

Operating Pressure Range: 0.35-10 bar; 5-145 psi Setting Range: Reducing: 1-7 bar; 15-100 psi

Relief: 1-7 bar; 15-100 psi Setting ranges vary according to specific pilot spring. Please consult factory.

Materials:

Body, Cover and Plug: Glass-Filled Nylon Diaphragm: NR, Nylon Fabric Reinforced Seals: NR Spring: Stainless Steel Cover Bolts: Stainless Steel

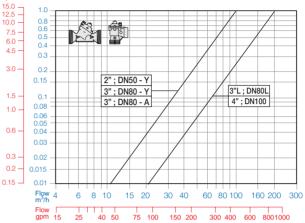
Control Accessories: Plastic Tubing and Fittings: Plastic

Solenoid Voltage Range:

S-390 & S-400: 24 VAC, 24 VDC S-392 & S-402: 9-20 VDC, Latch S-982 & S-985: 12-50 VDC, Latch

Other voltages available. For full electric data, refer to Accessories Section.

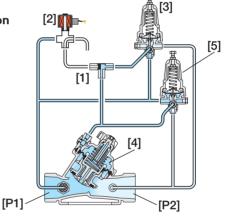
Flow Chart



100 Series hyflow

Pressure Reducing Standart

Operation



The Shuttle Valve [1] hydraulically connects the Solenoid [2] or the Pressure Reducing Pilot (PRP) [3] to the Valve Control Chamber [4]. When the solenoid is closed, the PRP commands the Valve to throttle closed should Downstream Pressure [P2] rise above setting and to open fully when [P2] is below seting. In response to an electric signal, the solenoid switches, directing line pressure through the shuttle valve into the control chamber, shutting the Valve. Should system pressure rise above setting, the Relief Pilot [5] opens, and thereby opening the Valve to relieve excessive pressure.

How to Order

Please specify the requested valve in the following sequence: (for more options, refer to Ordering Guide.)

Sector	Size	Primary Feature	Additional Feature	Pattern	Construction Materials	End Connection	s	Control Type	Voltage -Main Valve Position	Additona Attributes
IR	2-4" Other sizes available on request.	120	55-3Q	Y	Ρ	BP	•	ЗW	4AC	X
Oblique Angle (3"; DN	80 Only)	NPT	e Threads 2½"; DN65 on	NP	9VDC- 12VDC- 24VDC-	Latch Latch N.C.	9DS 1DS 4DC		ntrol Loop et Pressure (below 2 ba essure Test Point	r) 2 5
		0	ges* es* ("Corona") 30 PN10, ANSI #125/150, .	FF CC Jis K-10, BS-D	24VDC– 24VAC– 24VAC– 24VAC Lightning 24VAC Lightning		4DC 4AC 4AO 4RC 4RO	Other attribu	ites available on request	

Other electrical ratings available on request.



info@bermad.com • www.bermad.com

The information herein is subject to change without notice. BERMAD shall not be held liable for any errors. All rights reserved. © Copyright by BERMAD. PC1AE20-553QKX 06