

350 Series

Flow Control & Pressure Reducing

Filter Backwash Hydraulic Valve 4x4 Plastic

IR-4x4-350-P

The BERMAD Model IR-4x4-350-P is a compact 3-port valve, in a "T" configuration. It is double chambered, hydraulically operated, and diaphragm actuated.

Designed for automatic backwashing of filtration systems, the BERMAD Model IR-4x4-350-P is available in Angle flow (A) and Straight flow (S) configurations.



Straight Flow

Features and Benefits

Line Pressure Driven

Double Chambered Design

- Quick and smooth mode change
- Wide application range
- Requires low actuation pressure
- Protected diaphragm

Dynamic Sealing

- Seals at very low pressure
- Prevents seal friction and erosion

Engineered Plastic Valve Design

 Highly durable, chemical and cavitation resistant

Long Valve Travel

- Higher flow and lower head loss
- Smooth changes of flow direction
- Eliminates mixing of supply and waste water

User- Friendly

- Can be installed in various orientations
- Simple in-line inspection and service

Typical Applications

Automatic Backwash of Filter Batteries

- Gravel Filters
- Sand Filters
- Disk Filters
- Screen Filters

Single Filter Autonomic Backwash System

Angled or Straight Installations

- [1] BERMAD Model IR-4x4-350-S-P allows flow into the filter, switches close upon pressure rise command blocking inlet to filter and enables backwash flow from the filter.
- [2] BERMAD Strainer Model IR-70F.
- [3] BERMAD Combination Air Valve Model C10.
- [4] BERMAD Pressure Reducing Valve Model IR-420.
- [5] BERMAD Quick Pressure Relief Valve Model IR-43Q.
- [6] BERMAD Pressure Sustaining Hydrometer Model IR-930-M0-X.



BERMAD Irrigation

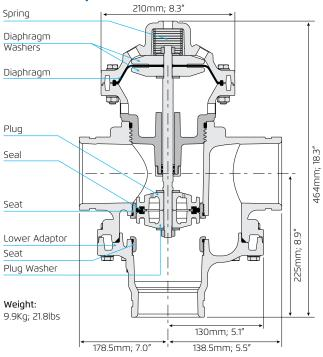
IR-4x4-350-P

For full technical details, refer to Engineering Section.

350 Series

Flow Control & Pressure

Technical Specifications



Technical Data

Control Chamber Displacment Volume: 0.55 liter; 0.15 galon

Operating Pressure: 0.7-10 bar; 10-145 psi

External Operating Pressure: 85%-100% of operating pressure

Maximum Temperature: 65°C;150°F End Connections: Ports C & 2: Grooved 4" Port 1: Grooved 4":

Union Connector (Havazelet) 75mm or

Grooved 4" x Int.Thread 3"

Flow Patterns: Angled Flow, Reverse Angled Flow,

Straight Flow, Reverse Straight Flow

Materials

Valve Body, Separating Partition & Lower Adaptor:

Polyamide 6 - 30GF Black

Cover: Polyamide 6 – 30GF, Angle Flow – Black,

Straight Flow - Gray

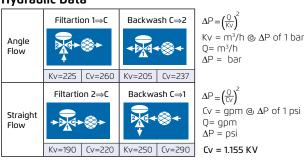
Diaphragm: NR-AL52 Nylon Fabric Reinforced Seats, Diaphragm Washers: Stainless Steel 304 Plug, Plug Washer: Acetal Copolymer Black

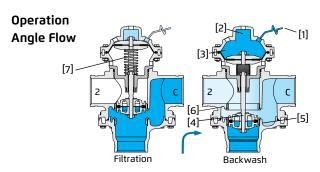
Stopper Disk: PVC-U Seal, O-Rings: NBR

Spring: Stainless Steel AISI 302 Shaft: Stainless Steel AISI 303

External Bolts, Studs, Nuts & Disks: Stainless Steel

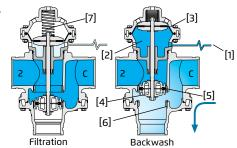
Hydraulic Data





A Hydraulic Command [1], which pressurizes the Upper Control Chamber [2], forces the Diaphragm [3] actuated Plug Assembly [4] to move towards the Supply Port Seat [5], eventually sealing it drip tight. This allows flow from the filter through the Drain Port Seat [6]. Venting the upper control chamber causes the line pressure, together with the Spring [7] force, to move the Valve back to filtration mode.

Straight Flow



A Hydraulic Command [1], which pressurizes the Lower Control Chamber [2], forces the Diaphragm [3] actuated Plug Assembly [4] to move towards the Supply Port Seat [5], eventually sealing it drip tight. This allows flow from the filter through the Drain Port Seat [6]. Venting the upper control chamber causes the line pressure, together with the Spring [7] force, to move the Valve back to filtration mode.

How to Order

Please specify the requested valve in the following sequence: (for more options, refer to Ordering Guide.)

