BERMAD Irrigation



900 Series
Pressure Reducing

Pressure Reducing Hydrometer, Magnetic Drive

Normally Closed with Hydraulic Control for Drip-Tape Applications

IR-920-M0-54-bK

The BERMAD Model IR-920-M0-54-bK integrates a vertical turbine Woltman-type water meter with a diaphragm actuated hydraulic control valve. Serving as Flow Meter and Main Valve, it controls irrigation together with the irrigation controller. The BERMAD Hydrometer accurately reduces higher upstream pressure to very low and stable preset downstream pressure. It is a Normally Closed Hydrometer that opens in response to a remote pressure rise command and shuts in the absence of that command.



Features and Benefits

- Integrated "All-in-One" Control Valve
 - Saves space, cost and maintenance
- Line Pressure Driven, Normally Closed
 - Protects downstream systems
 - Closes upon control failure
 - Amplifies and relays weak remote command
- Pressure Reducing Servo Pilot Controlled
 - Dynamic integrated needle valve
 - Settable to 0.5 bar; 7 psi
 - Very low hysteresis
- Magnetic Drive with Vacuum-Sealed Register
 - Water-free gear train mechanism
 - Reed-switch and Opto pulse-generating modes
 - Various pulse combinations
- Internal Inlet & Outlet Flow Straighteners
 - Saves on straightening distances
 - Maintains accuracy
- Integrated Flow Metering Calibration Device
- Simple In-Line Inspection and Service

Typical Applications

- Computerized Irrigation Systems
- Flow Monitoring & Leakage Control
- Remote and/or Elevated Plots
- Drip-Tape Systems
- Low Set Pressure Applications
- Distribution Centers



- [1] BERMAD Model IR-920-M0-54-bK opens upon pressure rise command, reduces pressure to higher pressure zone, and measures flow.
- [2] BERMAD Pressure Reducer Model 015-PRV
- [3] BERMAD On/Off Valve Model 205-Z
- [4] BERMAD Vacuum Breaker Model 1/2"-ARV



BERMAD Irrigation

IR-920-M0-54-bK

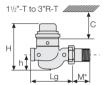
For full technical details, refer to Engineering Section.

900 Series
Pressure Reducing
Drip-Tape

Technical Specifications

Dimensions and Weights

Size	DN Inch	40-T 1¹/₂-T	50-T 2-T	50A-T 2A-T	80R-T 3R-T	80R-F 4R-F	80-F 3-F	80A-F 3A-F	100-F 4-F	100A-F 4A-F
Lg	mm	250	250	N.A.	250	310	300	N.A.	350	N.A.
	inch	9.8	9.8	N.A.	9.8	12.2	11.8	N.A.	13.8	N.A.
La	mm	N.A.	N.A.	120	N.A.	N.A.	N.A.	150	N.A.	180
	inch	N.A.	N.A.	4.7	N.A.	N.A.	N.A.	5.9	N.A.	7.1
Н	mm	270	277	300	277	298	382	402	447	481
	inch	10.6	10.9	11.8	10.9	11.7	15.0	15.8	17.6	18.9
С	mm	210	210	210	210	225	285	285	365	365
	inch	9	9	9	9	9	11	11	15	15
h	mm	95	95	125	79	100	123	196	137	225
	inch	3.7	3.7	4.9	3.1	3.9	4.8	7.7	5.4	8.9
M*	mm	67	77	N.A.	N.A.	N.A.	N.A.	N.A.	N.A.	N.A.
	inch	2.6	3.0	N.A.	N.A.	N.A.	N.A.	N.A.	N.A.	N.A.
Weight	Kg	6.8	8.8	8.1	7.3	16	26.0	25.8	37.0	36.1
	lb.	15	19.4	17.4	16.1	35.3	57.3	56.2	81.6	78.9







Accuracy & Flow Data

Size	Accuracy	DN inch	40 1 ¹ / ₂	50 2	80R 3R	80 3	100 4
ISO 4064-1 Class			Α	Α		В	В
Q min	5%	m ³	0.8	0.8	1.2	1.2	1.8
(Minimum flow)	5%	gpm	3.5	3.5	5.3	5.3	7.9
Qn, ISO 4064-1	2%	m ³	15	15	17	40	60
(Nominal flow)	2%	gpm	66	66	75	176	264
Qper=Q3	20/		25	40	40	100	160
(Permanent flow)	2%	gpm	110	176	176	440	704

Pulse Option

One pulse per	Liter ; Gallon						
Size	1; 0.1	10; 1	100; 10	1000; 100			
		A	A	A			
11/2-4"; DN50-100	_		A				
	•			A			

▲ R.S. = Reed-Switch ■ O.E. = Opto-Electric

Two parllel pulses are transmitted, other pulse rates are available on request.

Technical Data

Pressure Rating: 16 bar; 232 psi

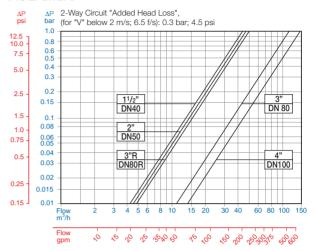
Minimum Operating Pressure: 0.5 bar; 7 psi

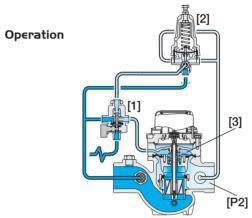
For lower pressure requirements, consult factory

Setting Range: 0.5-1.7 bar; 7-25 psi

Setting ranges vary according to specific pilot spring. Please consult factory.

Flow Chart





The 3-Way Hydraulic Relay Valve (3W-HRV) [1] hydraulically connects the Pressure Reducing Servo Pilot (PRSP) [2] to the Hydrometer Control Chamber [3]. The PRSP commands the Hydrometer to throttle closed, preventing Downstream Pressure [P2] from rising above pilot setting. The 3W-HRV switches upon pressure drop command, directing line pressure into the control chamber, and thereby causing the Hydrometer to shut. The 3W-HRV also features local manual closing.

How to Order

Please specify the requested valve in the following sequence: (for more options, refer to Ordering Guide.)

