BERMAD Fire Protection -

Accessories

Automatic Drip Check

The Automatic Drip Check is used to drain system leakage or accumulated water/fluid from piping systems that need to be kept dry. It should be mounted horizontally at the lowest point of the piping system from which it drains. The normally open Automatic Drip Check will immediately close upon a high increase in flow and automatically re-open upon a decrease of system pressure.

The manual release knob can be used to verify that the piping is completely drained.

Construction Materials

Standard

- Body: Nickel Plated Brass
- Stem: Stainless Steel 316
- Seals: EPDM
- Ball: Stainless Steel 316

Stainless Steel 316 Construction

- Body: Stainless Steel 316
- Stem: Stainless Steel 316
- Seals: EPDM
- Ball: Stainless Steel 316

Ni.Al.Bronze (Seawater) Construction

- Body: Ni.Al. Bronze ASTM B148 C95800
- Stem: Monel 400
- Seals: EPDM
- Ball: Ni.Al. Bronze

Connections

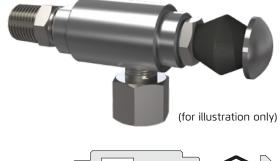
- Inlet: ½″ NPT male
- Drain: ½" NPT female

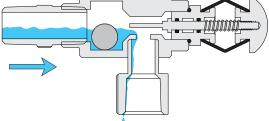
Approvals

- UL-Listed (1)
- EN and VdS compliant
- FM-Approved ⁽¹⁾

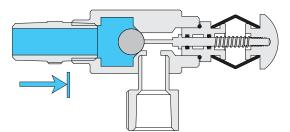
Notes:

 $^{\scriptscriptstyle (1)}$ When installed on Approved/Listed BERMAD Deluge Valves





Open: The Automatic Drip Check drains accumulated water/fluid from condensation/system leakage from the piping.



Closed: When the system piping suddenly fills with water/fluid the drip check closes.

Pressure Rating

25 bar (365 psi)

Properties

- Minimum required flow for closing: 554 l/h (2.44 gpm)
- Closed at 0.12 bar (1.76 psi), maximum
- Reopens at 0.04 bar (0.59 psi), minimum



www.bermad.com